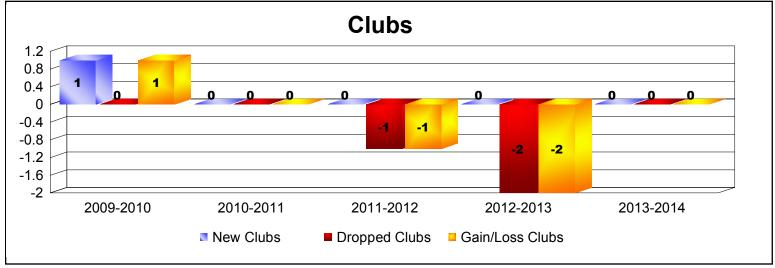
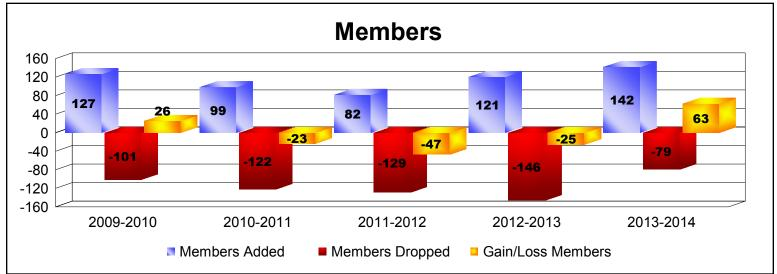
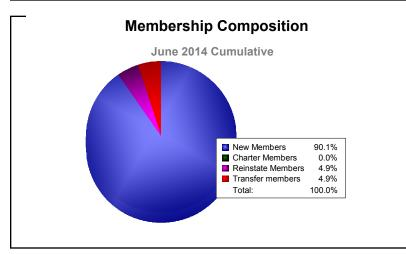
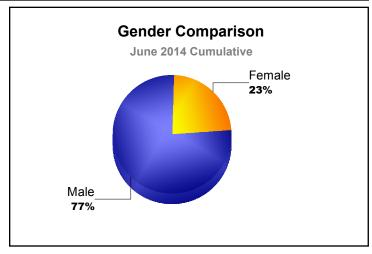
District 5M 13 As of June 2014 Cumulative

Year	New Clubs	Dropped Clubs	Gain/ Loss Clubs	New Members	Charter Members	Reinstate Members	Transfer Members	Total Member Added	Total Members Dropped	Gain/ Loss Members
2009-2010	1	0	1	85	26	9	7	127	-101	26
2010-2011	0	0	0	93	0	0	6	99	-122	-23
2011-2012	0	-1	-1	71	0	5	6	82	-129	-47
2012-2013	0	-2	-2	107	0	6	8	121	-146	-25
2013-2014	0	0	0	128	0	7	7	142	-79	63
Average	0	-1	0	97	5	5	7	114	-115	-1









MBR0065 Page 1 of 1 9/2/2014 12:28:26PM